
## Very Large Breast Phantom for Training.

## Multi-Modality applications (Ultrasound, MRI, CT, Mammography)



YGI

Phantom Technologies Medical Simulation & Training

FIGURE 1: Very Large Breast Phantom for Training




FIGURE 2: Very Large Breast Phantom for Training

Due to a large demand, a very large breast phantom for training has been implemented. Can be used for needle insertions, fine needle breast aspiration for biopsies, Brachytherapies, etc...

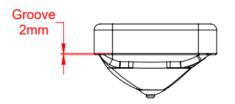
The device-based polymers and distilled water

The device is composed of:

- 30-50 mm stage
- Large Breast 200(L)x170(W)x70(H)mm
- Large Nipple
- Breast fat with correct mechanical and ultrasound properties
- Wrapped with skin like material, so it can be used for long period of time.
- Can be jabbed for many times without leaving needle traces.
- Lesions and Cysts

## **Suitable for:**

OEMs' medical devices simulation Robotic System calibration Hospitals, Clinics, Med school trainings Demonstrations



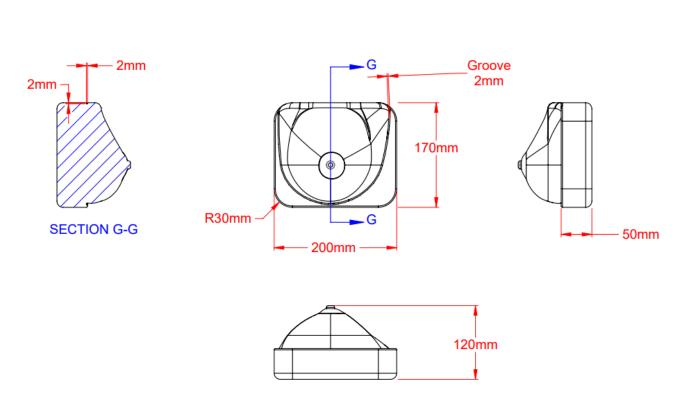


FIGURE 3: Drawing – Dimensions of the Very Large Breast Phantom



FIGURE 4: Very Large Breast Phantom for Training